



Activities Regarding Nurturing, Creativity & Innovation among Students

INDEX

Sr.No.	Activity of Department	Page Number
1	Rachana Sharir Department Projects	2
2	Rognidan & V.V. Department Projects	11
3	Agadtantra Department Visits	14
4	Balrog Department Camps	18
5	Dravya Guna Department Poster presentation	20
6	Dravya Guna Department Botanical Garden Visit	22
7	Swasthvritta Department Dairy Visit	24
8	Swasthvritta Department Mudra	25



CSMSS Ayurved Mahavidyalaya & Rugnalaya

Kanchanwadi, Aurangabad



Activities regarding Nurturing of Creativity among students

Sharir Rachana (Anatomy)

Title – Lumen costing of goat lung

Name of Guide - Dr. R.R. Jape

Dr. S.S. Bhagwat

Date of starting project - 16/3/15

Date of finishing the project - 24/3/15

Aim & Objective - To see the branching pattern of the bronchus

Materials – Goat Lung, silicon, KOH, Heparin, silicon pushing gun, burner, sclalpels

Method – specimen of fresh goat lung, wash the lung with heparin and water, remove the pleura from the lungs, blow the air on the lung through balloon,

then push the silicone Gel in the lung through with the help of silicone gel gun, then kept this specimen in to 10 % KOH for dissolving the lung Tissue for 1-2 hr

Then kept this specimen in boiling water for 2-3 hr.

Branching pattern of the bronchus is seen

Observation - Division of bronchus and its subdivision is seen whole bronchial tree pattern is observed

Conclusion – Bronchus tree pattern is easily understand by the project.




es homen

Principal C.S.M.S.S. Ayurved Mahavidyalaya, Kanchanwadi, Aurangabad.



CSMSS Ayurved Mahavidyalaya & Rugnalaya Kanchanwadi, Aurangabad





(Branching pattern of Lungs)



Sestimues

Principal C.S.M.S.S. Ayurved Mahavidyalava, Kanchanwadi, Aurangabad.





Innovation among Students

Title – Fetal blood circulation

Guide – Dr. R.R. Jape

Date of starting project - 30/7/2013

Date of Finishing project - 29/8/2013

Aim and objective – To study and understand exact anatomy and physiology of fetal blood circulation.

Materials –

Flex, chart, Cardboard, LED light of Red, Blue, Green, colors electric circuit etc.

Methods -

Fetal blood circulation image printed on Flex. Flex sheet posted on cardboard

- LED light fixed along the circulatory pathway
- Red light S/O Mixed blood
- Blue light S/O Deoxygenated blood
- These light connected in series to the circuit
- Whole things assembled in box casing

Observation -

LED Light shows running flow of fetal blood

Conclusion -

The complex fetal blood circulation easily understand with the help of

project

Total cost of project - Rs.7000/-

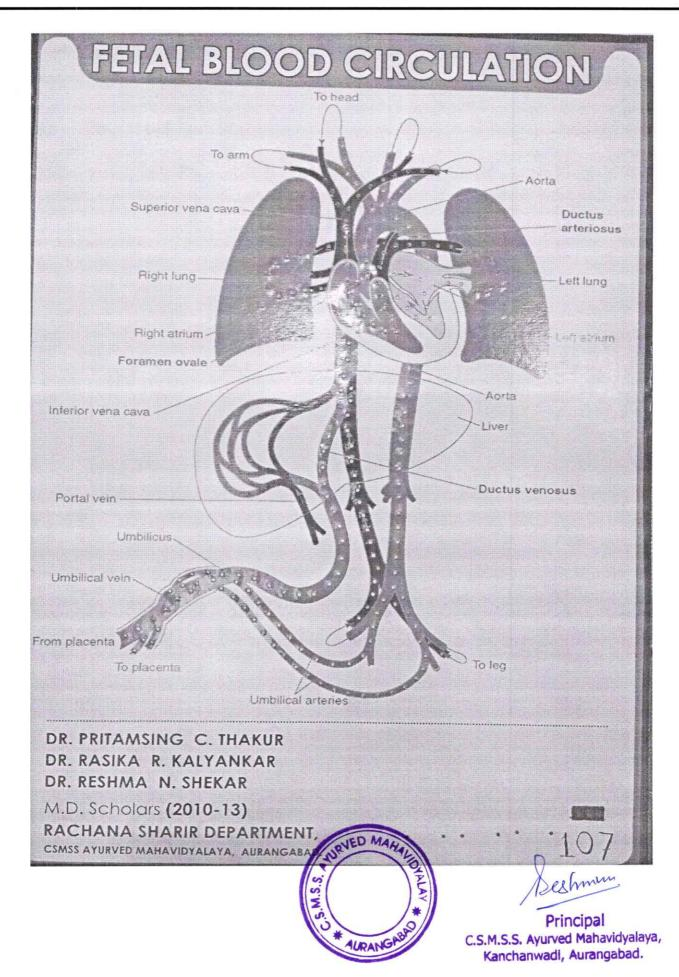


Seshmen

Principal C.S.M.S.S. Ayurved Mahavidyalaya, Kanchanwadi, Aurangabad.









CSMSS Ayurved Mahavidyalaya & Rugnalaya

Kanchanwadi, Aurangabad



Innovation Among students

Title – Biliary apparatus

Name Of Guide - Dr. R.R. Jape.

Dr. S.S Bhagwat

Date of starting of project - 1/1/14

Date of completion of project - 1/2/14

Aim of objective -

To Study of explain Biliary apparatus

Materials -

Flex, Chart, Cardboard, LED Light of different colors electric circuit Methods –

- Biliary apparatus image is printed on Flex Chart.
- Flex chart is pasted on card board .
- LED Light are fixed along circulatory pathway
- These light are connected in series in circuit
- Whole thing is assembled in box cavity

Observation -

The LED Light shows flow of bile from liver to major duodenal papilla and pancreatic juice from pancreas.

Conclusion -

Complex Biliary apparatus easily understand with help of project Total cost of project - 6000/-

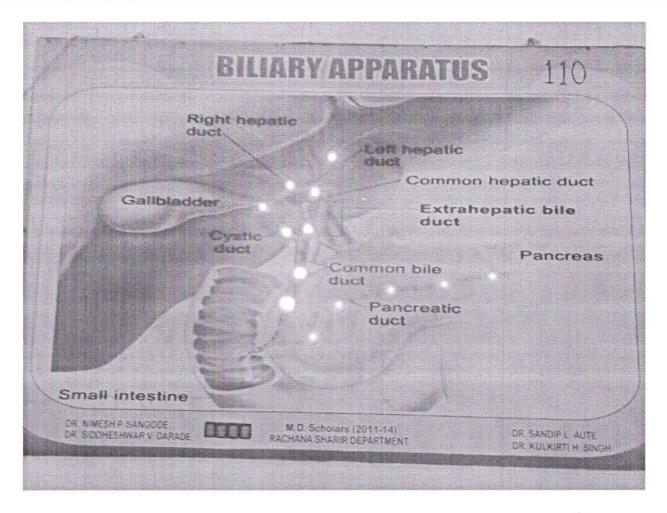


church

Principal C.S.M.S.S. Ayurved Mahavidyalaya, Kanchanwadi, Aurangabad.







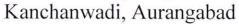


Deshmun

Principal C.S.M.S.S. Ayurved Mahavidyalaya, Kanchanwadi, Aurangabad.



CSMSS Ayurved Mahavidyalaya & Rugnalaya





Title – C.S.F Circulation Name of guide - Dr. R.R. Jape, Dr. S.S Bhagwat. **Date of starting of project** - 1/8/13Date of finishing of Project - 1/9/13 Aim of objective -To study and understand CSF Circulation Material -Flex chart card board LED Light of different colors electric circuit

Methods -

- CSF Circulation image printed on flex chart
- Flex chart is posted on card board
- LED light are fixed along circulatory pathway.
- Those light connected in series to circuit
- Whole thing is assembled in box cavity •

Observation - The LED Light shows flow of CSF in ventricles of Brain Conclusion -

Complex CSF Circulation easily understand with the help of project Total cost of project - 6000/-

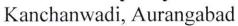


es mulu

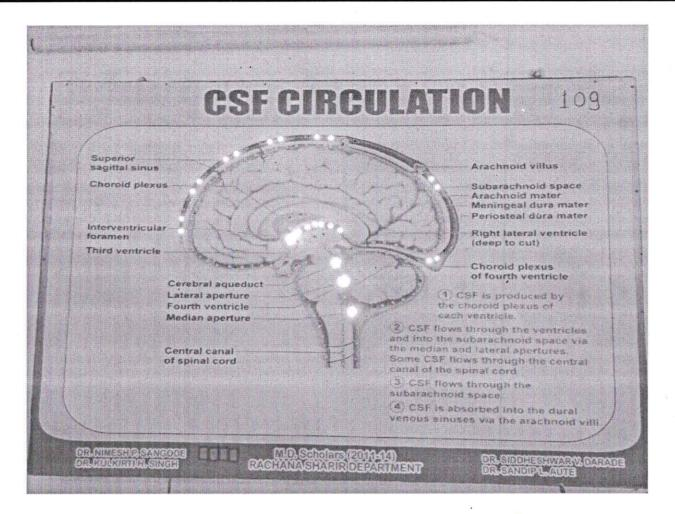
Principal C.S.M.S.S. Ayurved Mahavidyalaya, Kanchanwadi, Aurangabad.



CSMSS Ayurved Mahavidyalaya & Rugnalaya









Deshmuch

Principal C.S.M.S.S. Ayurved Mahavidyalaya, Kanchanwadi, Aurangabad.





Sanskrit teaching is done in such a way that Students are able to apply their Sanskrit knowledge for understanding Samhita properly. Ex. Project made by students DOSHA DHATU MALA SHABDA RUPAVALI.

ROGNIDAN DEPARTMENT – INNOVATION AMONG THE STUDENTS In our Rognidan and Vikruti Vidnyan Department students are asked to prepare charts, tables and collect images from various online sources as websites. Students collect data from various websites, books, journals, research papers. This increases their interest in the subject and promotes creativity and innovation. It is also asked to submit the data serially in group, which enhances their team work.



es munis

Principal C.S.M.S.S. Ayurved Mahavidyalaya, Kanchanwadi, Aurangabad.





ATLAS OF MICROBIOLOGY

ROGNIDAN & VIKRUTIVIDNYAN DEPARTMENT

C.S.M.S.S.AYURVED MAHAVIDYALAYA, AURANGABAD

GUIDED BY-

DR.AMALE DEEPALI J. (PROFESSOR, H.O.D.) DR.DESHMUKH AVINASH M. (ASSO. PROFESSOR) DR.DHARMADHIKARI BALASAHEB D. (ASSO.PROFESSOR) DR.GAIKWAD MADHAVI D. (ASST .PROFESSOR) DR.MARAKWAD SMITA S. (ASST.PROFESSOR)





PREPARED BY- ADALE BATCH III rd B.A.M.S. (JULY 2014 – MAY 2015 BATCH)

estimu

Principal C.S.M.S.S. Ayurved Mahavidyalaya, Kanchanwadi, Aurangabad.




Scanned with CamScanner





CSMSS Ayurved Mahavidyalaya & Rugnalaya Kanchanwadi, Aurangabad









ATLAS OF EQUPMENTS & INSTRUMENTS

Guided By-Dr. Amale Deepali J. (HOD, Professor) Dr.Deshmukh Avinash M. Dr.Dharmadhikari Balasaheb D. Dr.Gaikwad Madhavi D. Dr.Panchade Hemant G.

Prepared By - BADAR BATCH Third B.A.M.S. (JULY 2017- MAY 2018)

Rognidan and Vikrutividnyan Department C.S.M.S.S .Ayurved Mahavidyalaya, Aurangabad 2018

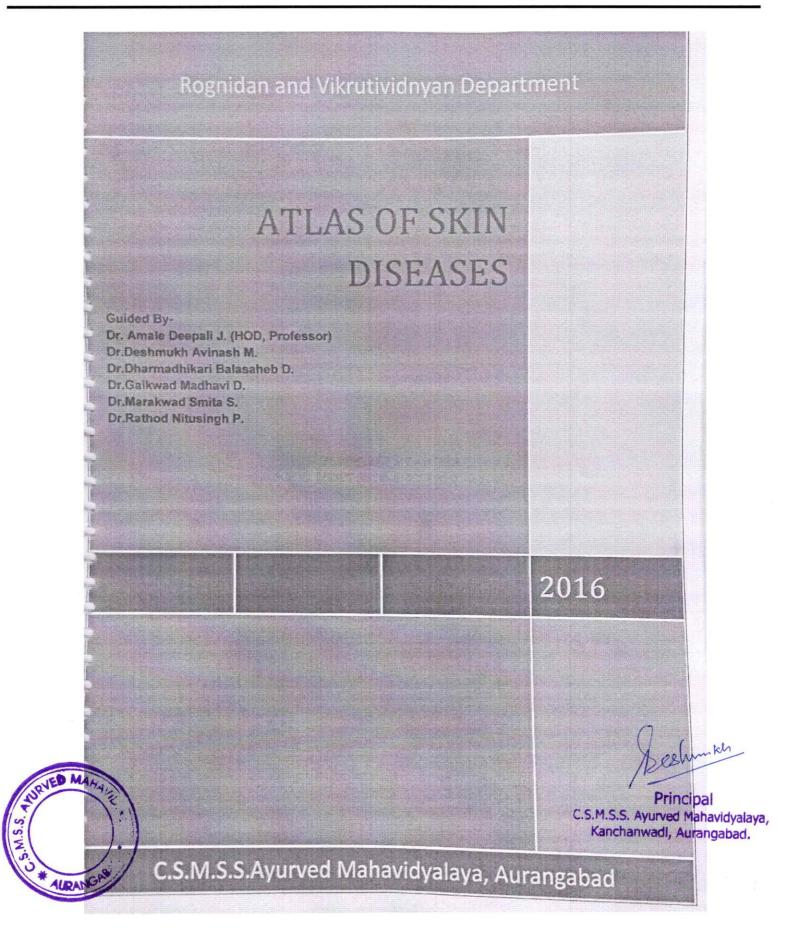
estiment

Principal C.S.M.S.S. Ayurved Mahavidyalaya, Kanchanwadi, Aurangabad.














ANALYTICAL SKILL DEVLOPEMENT AGAD TANTRA



ANIMAL HOUSE AND SNAKE PARK VISIT



Sechmach

Principal C.S.M.S.S. Ayurved Mahavidyalaya, Kanchanwadi, Aurangabad.





UG Agad Tantra Department

Year	Name of the Activities	Organizing Unit / Agency / Collaborating Agency	No. of Students Participated in Such Activities
12.01.2013	Visit to GMC, FMT Department	GMC, Aurangabad	06 PG + 06 UG=12
22.10.2013 To 30.10.2013	Kerala, Educational Tour	_	-
12.01.2013	Forensic Lab Visit	RFSL, Aurangabad	64
11.03.2013 To 14.03.2013	District Court Visit	District Court, Aurangabad	64
29.08.2013	Snake Park	Snake Park	30
24.09.2013 To 25.09.2013	Court Visit	District Court, Aurangabad	30
01.08.2013	Educational Tour, Goutala	Forrest Office, Kannad	107
07.01.2014	RFSL Visit	RFSL, Aurangabad	95 UG + 05 PG=100
23.02.2014 To 04.03.2014	Educational Tour Visited at Trivandrum (Snake Park)	Govt. Ayurved College, Trivandrum	57 UG
04.01.2015	Educational Tour To Goutala (विषद्रव्ये)	Forest Office, Kannad	86
20.01.2015	RFSL	FSL, Aurangabad	82 UG + 06 PG=88
19.02.2015 To 25.02.2015	Educational Tour To Bangalore	-	78
10.03.2015	Court Visit, Aurangabad	District Court, Aurangabad	82 + 06 PG=88
22.10.2013 To 29.10.2013	Educational Tour To Kerala, Snake Park	Govt. Ayurved College, Trivandrum, Kerala	-
28.01.2015	RFSL, Aurangabad	RFSL, Aurangabad	86 + 6 PG=94
01.02.2016 To 06.02.2016	Educational Tour To GOA	-	96
16.03.2016	RFSL, Aurangabad	RFSL, Aurangabad	96
29.09.2015	MGM, Forensic Department, Aurangabad	MGM College, Aurangabad	12 PG
28.08.2015	Snake Park, Aurangabad	Siddhartha Garden, Aurangabad	12 PG
10.01.2016	Goutala Visit	Forest Department, Kannad (MS)	96 UG + 08 PG=104
20.02.2017 To 29.02.2017	Educational Tour To Kerala, Kottakal, Trivandrum	Trivandrum Govt. Ayurveda College, Kerala	66
08.02.2017	Court Visit, Aurangabad	District Court, Aurangabad	108
15.02.2017	RFSL	RFSL, Aurangabad	107
07.03.2017 To 11.03.2017	PM Visit GMC, Aurangabad	GMC, Aurangabad	101 UG + 13 PG=114
01.09.2013	Goutala, Visit for Poisonous Plants	Forest Office, Kannad	64
15.09.2018	District Court, Aurangabad	District Court, Aurangabad	123
09.04.2018 To 19.04.2018	Educational Tour To Delhi, Shimala, Manali & Chandigadh	Brdhmaprakadh, Botanical Garden, Delhi	83
09.10.2018 To 13.10.2018	PM Visit To GMC, Aurangabad	GMC, Aurangabad	85 UG + 07 PG=92
07.02.2019	RFSL TURVED MAIN	RFSL, Aurangabad	elmen 116

TUPANGAB

Principal C.S.M.S.S. Ayurved Mahavidyalaya, Kanchanwadi, Aurangabad.





Extension Services					
01.09.2018	Organ Donation	-	-		
26.09.2018	Ralley	GMC, Aurangabad	-		
18.06.2018	Yoga Day	CSMSS Ayurved	.		
29.06.2018	Vriksha Ropan	Mahavidyalaya, Aurangabad	-5		

PG Agad Tantra Department

Year	Name of the Activities	Organizing Unit / Agency / Collaborating Agency	No. of Students Participated in Such Activities
12.01.2013	Visit To GMC	GMC, Aurangabad	06 PG
07.01.2014	RFSL, Aurangabad	RFSL, Aurangabad	05 PG
20.01.2015	RFSL, Aurangabad	RFSL, Aurangabad	06 PG
10.03.2015	Court Visit, Aurangabad	District Court, Aurangabad	06 PG
28.01.2015	RFSL, Aurangabad	RFSL, Aurangabad	06 PG
29.09.2015	MGM, Forensic Department, Aurangabad	MGM College, Aurangabad	12 PG
28.08.2015	Snaked Park, Aurangabad	Siddharth Garden, Aurangabad	12 PG
10.01.2016	Goutala Visit	Forest Department, Kannad	08 PG
07.03.2017	GMC, Aurangabad PM Visit	GMC, Aurangabad	13 PG
09.10.2018	GMC, Aurangabad PM Visit	GMC, Aurangabad	07 PG
07.02.2019	RFSL, Aurangabad	RFSL, Aurangabad	07 PG



Seshinker Principal

C.S.M.S.S. Ayurved Mahavidyalaya, Kanchartwadi, Aurangabad.




AURA


CSMSS Ayurved Mahavidyalaya & Rugnalaya Kanchanwadi, Aurangabad



BALROG DEPARTMENT



HEALTH CHECK UP CAMP



anden


Principal C.S.M.S.S. Ayurved Mahavidyalaya, Kanchanwadi, Aurangabad.







HEALTH CHECK UP CAMP



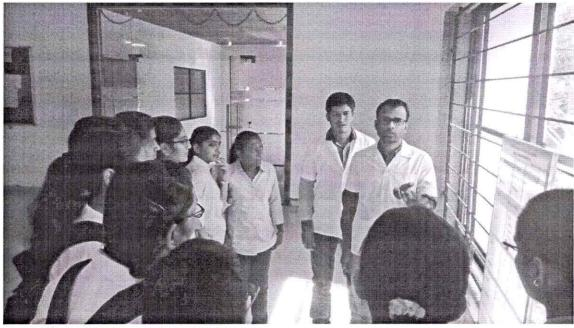
estimu

Principal C.S.M.S.S. Ayurved Mahavidyalaya, Kanchanwadi, Aurangabad.









PG STUDENT TEACHING UG

DRAVYA GUN DEPARTMENT



POSTER PRESENTATION FOR PUBLIC




Beshman

Principal C.S.M.S.S. Ayurved Mahavidyalaya, Kanchanwadi, Aurangabad.







POSTER PRESENTATION FOR PUBLIC



estimon

Principal C.S.M.S.S. Ayurved Mahavidyalaya, Kanchanwadi, Aurangabad.



CSMSS Ayurved Mahavidyalaya & Rugnalaya

Kanchanwadi, Aurangabad




BOTANICAL GARDEN VISIT

ISO 9001-2008 CERTIFIED Chhatrapati Shahu Maharaj Shikshan Sanstha's AYURVED MAHAVIDYALAYA KANCHANWADI, PAITHAN ROAD, AURANGAEAD-431002 (M.S.) Tet (0240)2379248.2379053. Fax (0240) 2379355.0646222 Email principal@csmssayunved.com (Recognized by Central Council of Indian Medicine, New Delhi & Affiliated to Maharashtra University of Health Sciences, Nashik) 371.4.31/[0]0]2.0]6 12 1412/2016 प्रति मा. वन अधिकारी, অভযুত্ত বিসাহা Stronary. जि. जोरंगावात. विषयः - विद्यार्थ्याना औषधी वनस्पती वधण्याकरीता परवानगी मिळणे बाबत. महोदय. वरील विषयास अनुसरुन विनती की, आमत्या छत्रपती शाहु महाराज शिक्षण संस्था संचलित आयुर्वेद महाविद्यालय, कांचनवाडी, पैठण रोड, औरंगाबाद येथील विद्तीय वर्षांचे 78 विद्यार्थी व 5 अध्यापक दि. 18/12/2016 रोजी वनऔषधी वनस्पती बघण्याकरीता आपल्या अभयारण्यास भेट देणार असून त्यांना अभयारण्य बघण्यास परवानगी दयावी. ही विनंती. पन्यवाल आपली विश्वास 97 D. M. STAN SHOW SHIELD BURNER A Stangebox प्रतः मा. वनपाल अधिकारी, गौताळा अभयारण्य,ता. कन्नड, जि. औरंगाबाद chman Principal C.S.M.S.S. Ayurved Mahavidyalaya, Kanchanwadi, Aurangabad.









BOTANIC GARDEN GAUTALALA AL VISIT



much







SWASTHAVRUTTA DEPARTMENT



MAHANAND DAIRY VISIT



estimet

Principal C.S.M.S.S. Ayurved Mahavidyalaya, Kanchanwadi, Aurangabad.

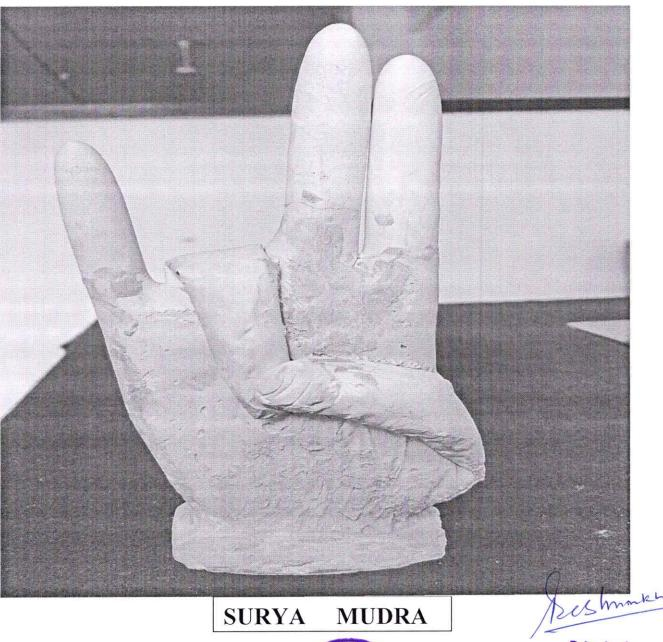
INNOVATION AMONG STUDENTS





SWASTHAWRUTTA DEPARTMENT

Under the guidance of Swasthavrutta Department, Second year students of 2016-1017 batch, made mudra model .It is helpful to understand and explain different mudra easily.







Principal C.S.M.S.S. Ayurved Mahavidyalaya, Kanchanwadi, Aurangabad.










es homen

Principal C.S.M.S.S. Ayurved Mahavidyalaya, Kanchanwadi, Aurangabad.







HRIDAYA MUDRA

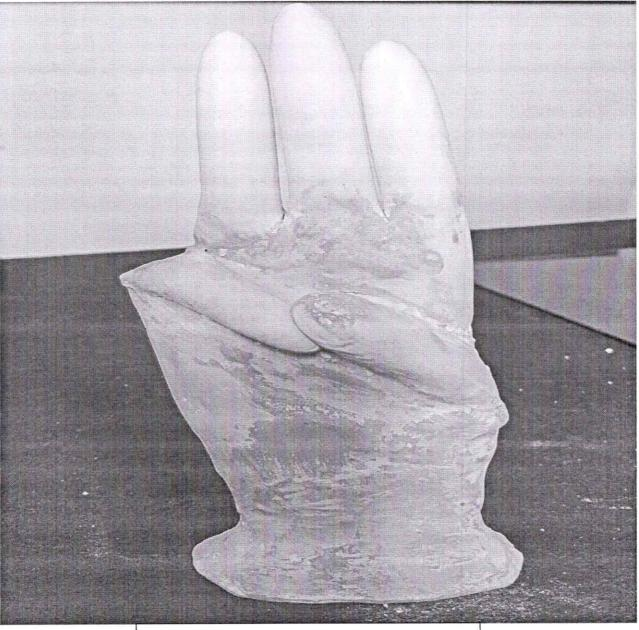


shmm

Principal C.S.M.S.S. Ayurved Mahavidyalaya. Kanchanwadi, Aurangabad.







JALODAR NASHAK MUDRA

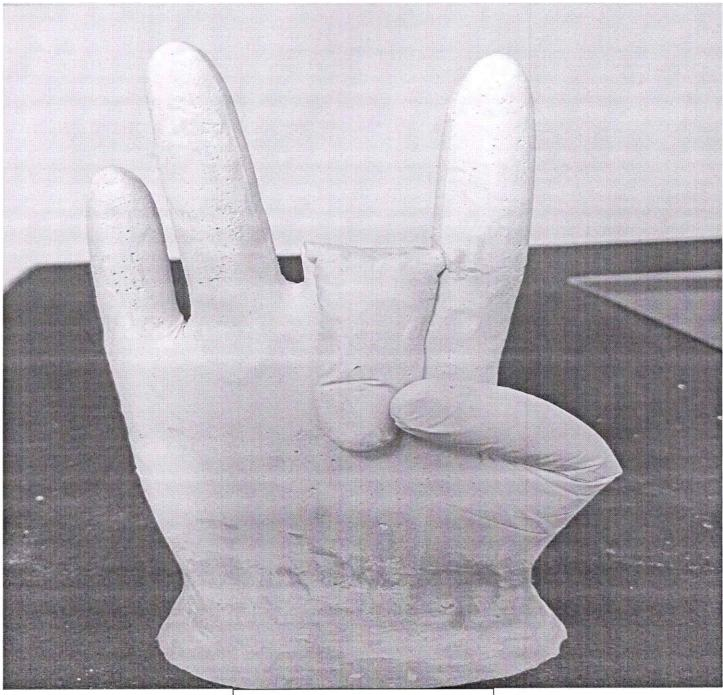


sestime

Principal C.S.M.S.S. Ayurved Mahavidyalava Kanchanwadi, Aurarigaba












sestimen

Principal C.S.M.S.S. Ayurved Mahavidyalaya, Kanchanwadi, Aurangabad.



CSMSS Ayurved Mahavidyalaya & Rugnalaya Kanchanwadi, Aurangabad





CHINMAYA MUDRA

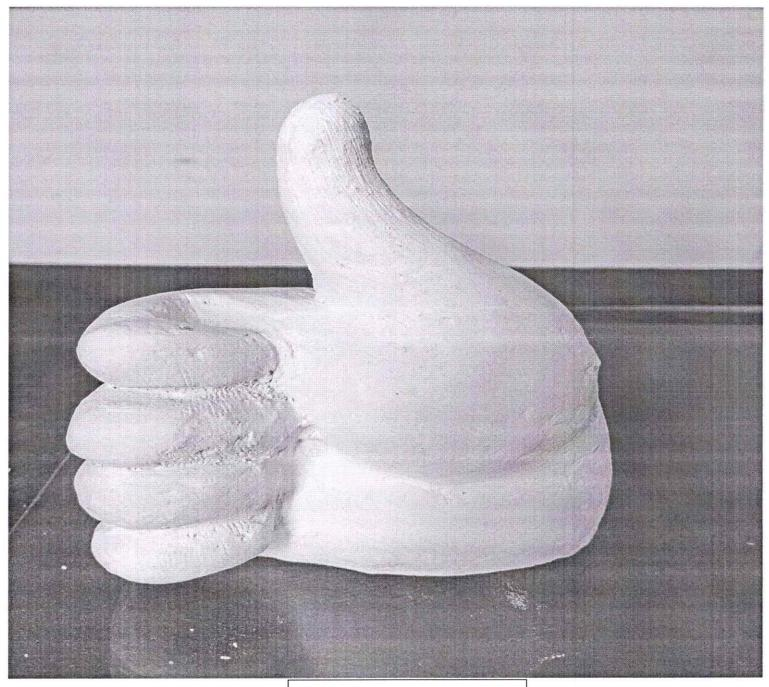


hestimen

Principal C.S.M.S.S. Ayurved Mahavidyalaya, Kanchanwadi, Auranoaha







SHUNYA MUDRA

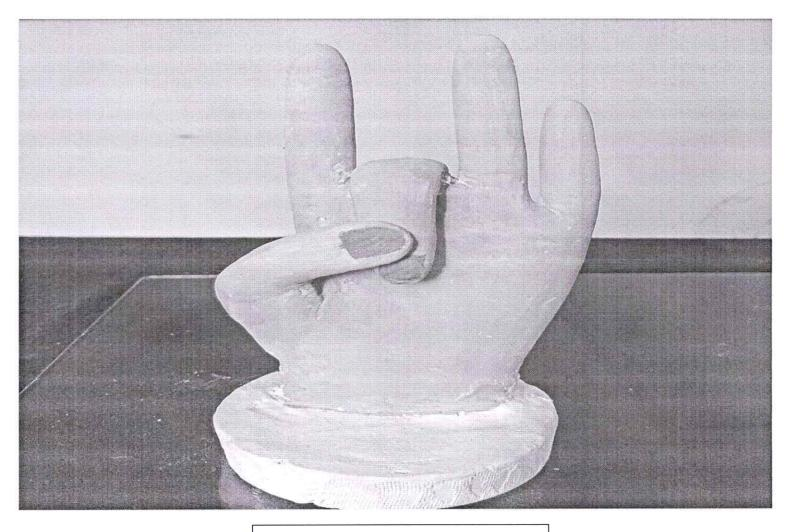


estimate

Principal C.S.M.S.S. Ayurved Mahavidyalaya, Kanchanwadi, Aurangabad.







MERUDAND MUDRA



eshmem

Principal C.S.M.S.S. Ayurved Mahavidyalaya, Kanchanwadi, Aurangabad.